Geometry - Symmetry

1) Select the shape that IS symmetric:

a.





c.



d.



2) Select the shape that IS NOT symmetrical:

a.



C.

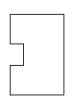


d.

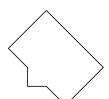


3) Select the shape that IS NOT symmetrical:

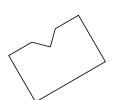
a.



b.



C.



d.



4) Select the shape that IS symmetric:

a.



b.



C.



d.

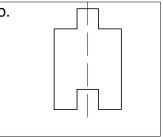


1) Select the shape that IS symmetric:

a.



b.



C.



d.



2) Select the shape that IS NOT symmetrical:

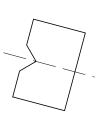
a.



b.



c.

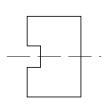


d.

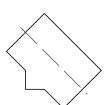


3) Select the shape that IS NOT symmetrical:

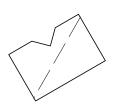
a.



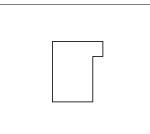
b.



C.



d.



4) Select the shape that IS symmetric:

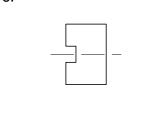
a.



b.



c.



d.

